Vulnerability Risk Management 2.0

Black Hat Webcast July 16, 2015



Precision Threat Prediction & Remediation



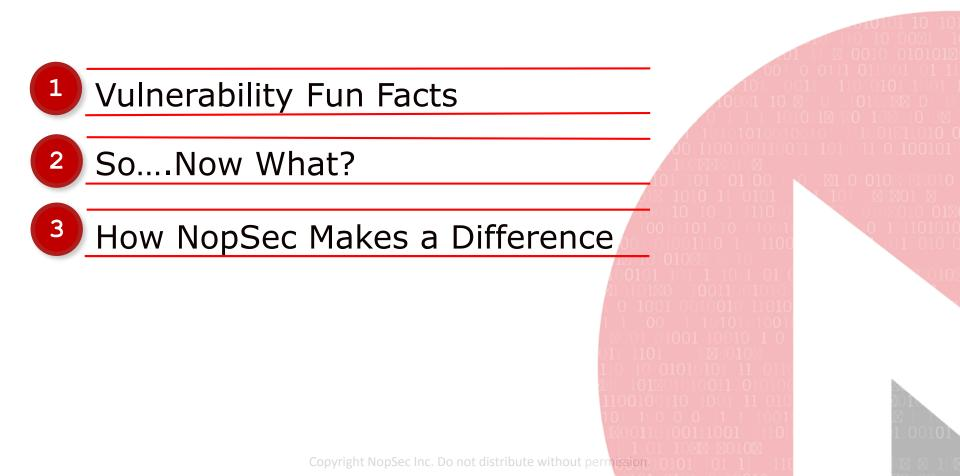
questions@NopSec.com




Copyright NopSec Inc. Do not distribute without permission.



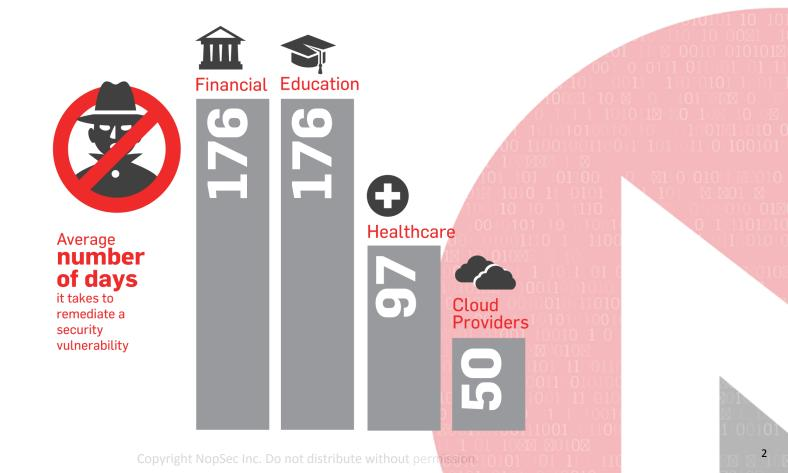


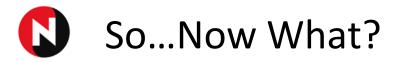


Fun Fact #1: Average Vulnerability per Asset by Industry



Fun Fact #2: Average remediation time by industry







PRIORITIZATION

I have output from scanners based on CVSS – but I want a technology that prioritizes patching based on Business Risk, taking into account the context of my environment and the external threat landscape.

REMEDIATION

I need a technology that can translate Risk from a Security perspective into Risk that IT and Dev Ops understand, so that my workflow becomes efficient, automated and smooth

Copyright NopSec Inc. Do not distribute without permission 10101010

How NopSec Makes a Difference





Malware Validation Contextual Enrichment

Threat Intelligence Public and Dark Web Awareness



Precision Threat Prediction & Remediation Adaptive / Prioritized / Frictionless



Prioritization

Ticketing & Patching Remediation

Threat Processing





GRC Holistic View of Risk Posture



Download the full report

2015 State of Vulnerability Management Report

Schedule a Demo or Request a Free Trial

Visit <u>www.nopsec.com</u> and sign up from our home page

Copyright NopSec Inc. Do not distribute without permission 0101 11